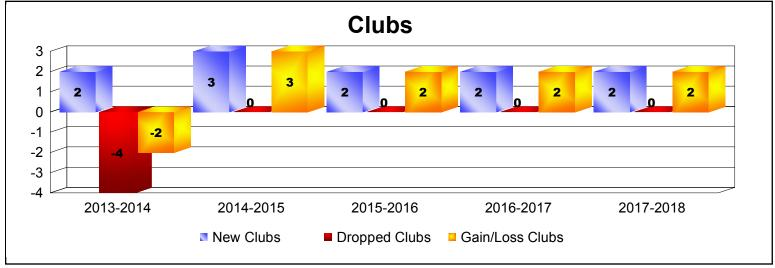
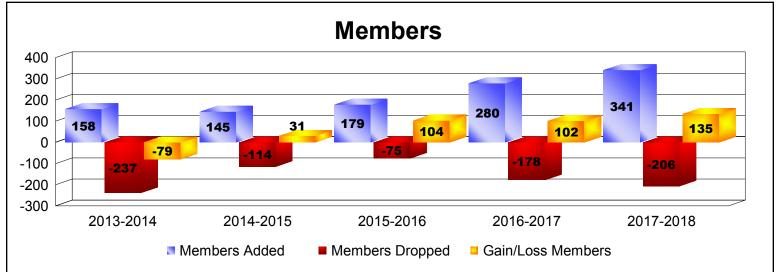
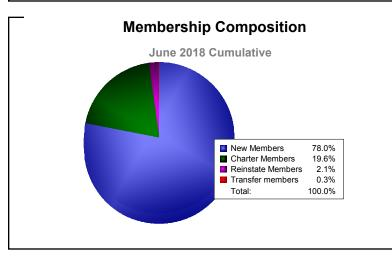
District M 2

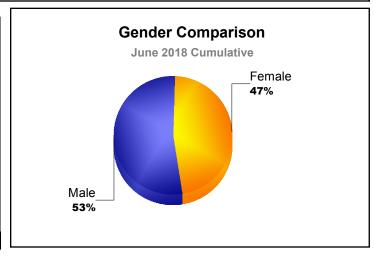
As of June 2018 Cumulative

Year	New Clubs	Dropped Clubs	Gain/ Loss Clubs	New Members	Charter Members	Reinstate Members	Transfer Members	Total Member Added	Total Members Dropped	Gain/ Loss Members
2013-2014	2	-4	-2	103	52	2	1	158	-237	-79
2014-2015	3	0	3	68	75	2	0	145	-114	31
2015-2016	2	0	2	127	51	1	0	179	-75	104
2016-2017	2	0	2	210	68	2	0	280	-178	102
2017-2018	2	0	2	266	67	7	1	341	-206	135
Average	2	-1	1	155	63	3	0	221	-162	59









MBR0065 Page 1 of 1 8/27/2018 9:27:48AM